
# Portfolio Development



#### **LOAN STATISTICS**



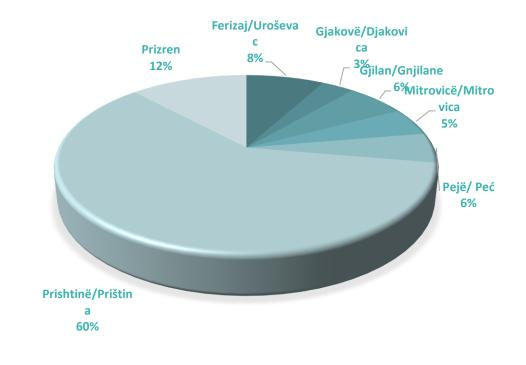
	Nov-22	Dec-22	Jan-23	Feb-23
Approved Loan Amount	493,202,524	506,288,524	516,201,524	523,741,915
Total Outstanding Loans	209,279,572	211,461,143	212,591,376	211,383,090
Approved Guarantee Amount	263,130,404	269,580,304	274,540,304	278,320,149
Total Outstanding Guarantees	116,242,607	116,693,160	116,909,234	115,889,377
No of Loans	11,888	12,084	12,258	12,395
No of Active Loans	6,896	6,865	6,899	6,912



# LOAN DISTRIBUTION BY REGION



Main Regions	No of Loans	Approved Amount	<b>Guarantee Amount</b>
Ferizaj/Uroševac	1,070	41,497,000	21,632,160
Gjakovë/Djakovica	493	17,230,000	9,053,890
Gjilan/Gnjilane	770	31,939,150	17,002,815
Mitrovicë/Mitrovica	641	26,190,600	12,894,250
Pejë/ Peć	716	28,369,400	14,737,435
Prishtinë/Priština	7,237	316,023,073	170,186,687
Prizren	1,468	62,492,692	32,812,912
Total	12,395	523,741,915	278,320,149

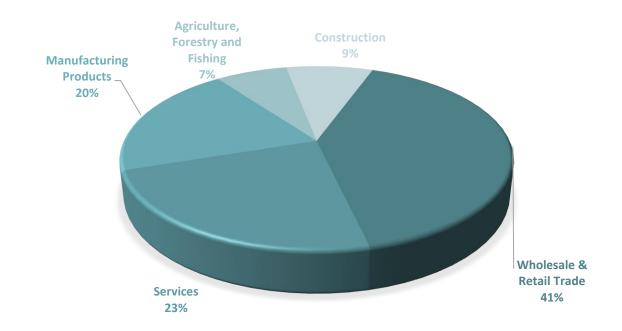


# **LOANS BY SECTOR**



Main Sectors	No of Loans	Approved Amount	<b>Guarantee Amount</b>	No Of Employees	Proj. Employees*	Projected new employment
Wholesale & Retail Trade	4,774	213,829,401	112,981,104	23,486	30,571	7,085
Services	3,299	123,192,653	65,313,617	22,701	28,692	5,991
Manufacturing Products	2,133	104,748,016	57,646,390	15,235	19,389	4,154
Construction	1,134	37,058,200	19,395,886	2,807	4,226	1,419
Agriculture, Forestry and Fishing	1,055	44,913,645	22,983,153	9,052	11,301	2,249
Total	12,395	523,741,915	278,320,149	73,281	94,179	20,898

<sup>\*</sup> This is an estimation reported by the beneficiaries



### LOAN PURPOSE



#### **Purpose of the Loans**

Number of Loans Approved Amount Guarantee Amount

Construction, Renovation or Land

Equipment

**Working Capital** 

Other

**Total** 

1,836	83,822,118	44,133,325
3,118	131,297,474	69,730,208
5,662	243,586,673	132,319,067
1,779	65,035,650	32,137,550
12,395	523,741,915	278,320,149

