
# Portfolio Development



### LOAN STATISTICS



	Feb-24	Mar-24	Apr-24	<b>May-24</b>
Approved Loan Amount	650,349,582	664,218,033	675,624,483	687,737,033
Total Outstanding Loans	225,508,536	229,387,377	232,547,614	234,860,196
Approved Guarantee Amount	341,088,318	348,053,279	353,588,949	359,569,219
Total Outstanding Guarantees	117,702,368	119,421,041	120,510,729	121,306,827
No of Loans	14,699	14,942	15,148	15,394
No of Active Loans	7,092	7,096	6,947	6,991

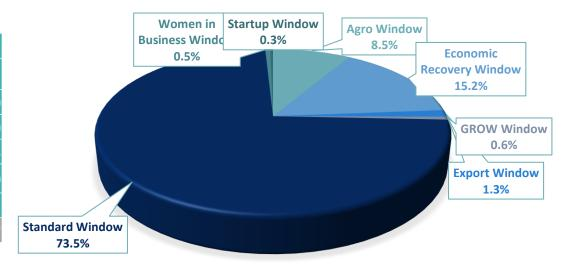
#### **APPROVED LOANS**



# **GUARANTEED LOAN PER WINDOW**



Windows	Disbursed Loans	Approved Amount	Approved Guarantee amount
Agro Window	1,661	58,656,800	28,856,472
Economic Recovery Window	1,980	104,721,105	74,291,323
Export Window	67	9,158,000	4,464,250
GROW Window	8	4,018,000	2,009,000
Standard Window	11,458	505,311,627	246,330,094
Women in Business Window	148	3,777,300	2,058,870
Startup Window	72	2,094,201	1,559,211
Total	15,394	687,737,033	359,569,219

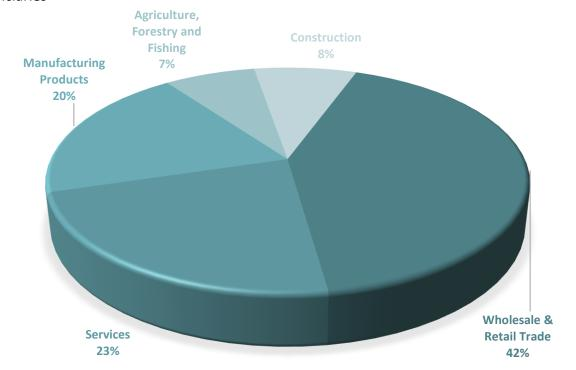


# **LOANS BY SECTOR**



Main Sectors	No of Loans	<b>Approved Amount</b>	<b>Guarantee Amount</b>	No Of Employees	Proj. Employees*	Projected new employment
Wholesale & Retail Trade	5,991	290,560,422	151,095,904	31,456	40,365	8,909
Services	3,897	154,239,253	80,589,697	28,512	35,818	7,306
Manufacturing Products	2,552	135,214,717	72,517,141	19,375	24,357	4,982
Construction	1,675	50,601,600	26,276,427	4,105	6,082	1,977
Agriculture, Forestry and Fishing	1,279	57,121,041	29,090,051	10,715	13,441	2,726
Total	15,394	687,737,033	359,569,219	94,163	120,063	25,900

<sup>\*</sup> This is an estimation reported by the beneficiaries



### LOAN PURPOSE



#### **Purpose of the Loans**

Number of Loans Approved Amount Guarantee Amount

Construction/Renovation/Land

Equipment

**Working Capital** 

Other

**Total** 

2,255	101,129,418	52,898,420
3,919	169,441,140	88,477,632
7,414	349,331,625	184,876,118
1,806	67,834,850	33,317,050
15,394	687,737,033	359,569,219

