

Portfolio Development



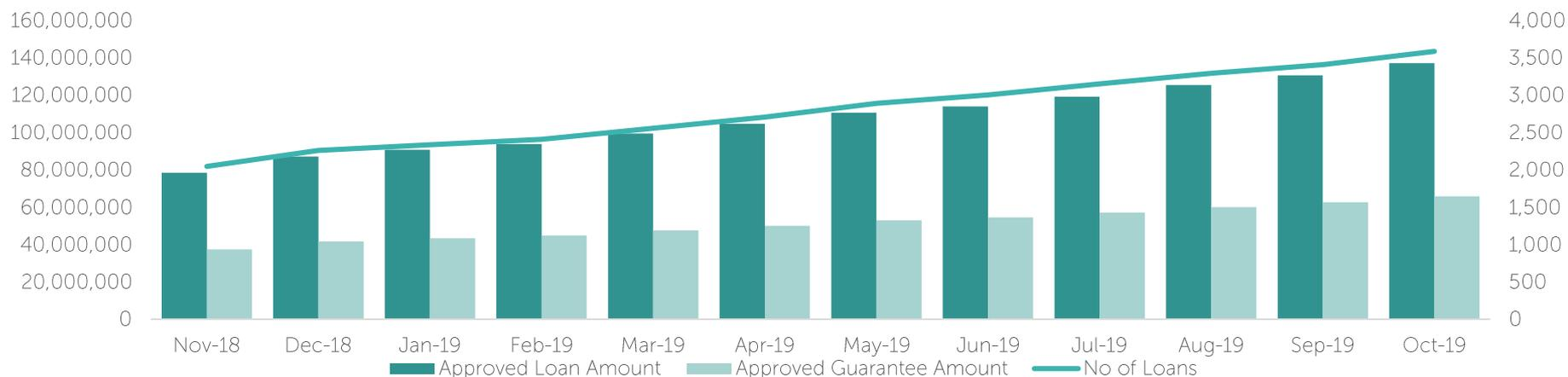
FONDI KOSOVAR PËR GARANCI KREDITORE
KOSOVSKI FOND ZA KREDITNO JEMSTVO
KOSOVO CREDIT GUARANTEE FUND



LOAN STATISTICS

	Jul-19	Aug-19	Sep-19	Oct-19
Approved Loan Amount	119,289,853	125,578,053	130,712,613	137,264,077
Total Outstanding Loans	72,924,139	75,517,287	77,735,665	79,959,042
Approved Guarantee Amount	57,100,652	60,122,652	62,670,682	65,911,014
Total Outstanding Guarantees	34,969,731	36,229,788	37,387,963	38,523,357
No of Loans	3,154	3,295	3,413	3,589

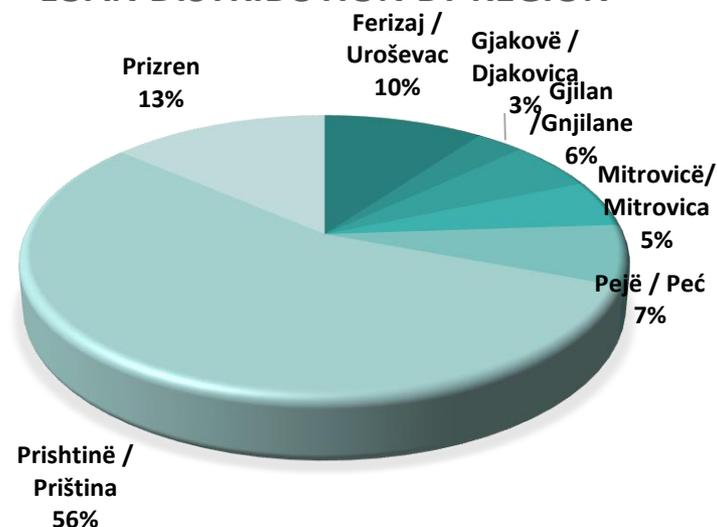
APPROVED LOANS



LOAN DISTRIBUTION BY REGION

Loans by Regions	No of Loans	Approved Amount	Guarantee Amount
Ferizaj / Uroševac	343	13,696,200	6,632,300
Gjakovë / Djakovica	129	4,132,000	2,002,000
Gjilan /Gnjilane	229	7,656,745	3,632,913
Mitrovicë/ Mitrovica	207	7,323,600	3,333,750
Pejë / Peć	234	9,469,526	4,605,048
Prishtinë / Priština	1,992	76,348,905	36,604,653
Prizren	455	18,637,100	9,100,351
Total	3,589	137,264,077	65,911,014

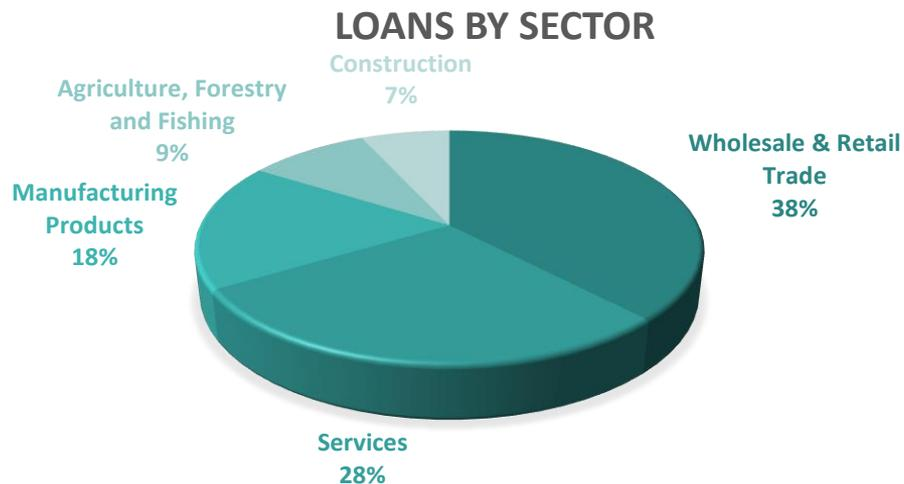
LOAN DISTRIBUTION BY REGION



LOANS BY SECTOR

Main Sectors	No of Loans	Approved Amount	Guarantee Amount	No Of Employees	Proj. No Of Proj. Empl.*	Diff. No Of Proj. No Of Empl.*
Wholesale & Retail Trade	1,318	52,049,013	25,211,586	5,252	6,955	1,703
Services	1,147	39,002,361	18,696,181	7,634	9,488	1,854
Manufacturing Products	609	24,273,350	11,443,755	3,390	4,283	893
Agriculture, Forestry and Fishing	308	12,614,926	6,047,629	944	1,375	431
Construction	207	9,324,426	4,511,863	1,718	2,126	408
Total	3,589	137,264,077	65,911,014	18,938	24,227	5,289

* This is an estimation reported by the beneficiaries



LOAN PURPOSE

Purpose of the Loans	Number of Loans	Approved Amount	Guarantee Amount
Construction, Renovation or Land	754	32,816,710	15,567,645
Equipment	939	38,443,180	18,483,026
Working Capital	1,295	46,299,055	22,514,077
Other	601	19,705,132	9,346,266
Total	3,589	137,264,077	65,911,014

