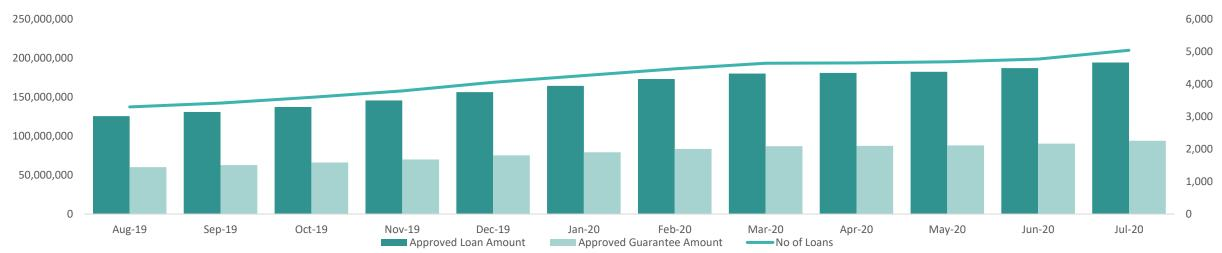
Portfolio Development

LOAN STATISTICS



	Apr-20	May-20	Jun-20	Jul-20
Approved Loan Amount	180,929,154	182,237,519	186,957,851	194,109,010
Total Outstanding Loans	102,351,543	103,185,052	105,684,530	108,010,021
Approved Guarantee Amount	87,369,253	87,983,843	90,285,102	93,822,341
Total Outstanding Guarantees	49,776,008	50,140,268	51,361,645	52,504,024
No of Loans	4,650	4,681	4,765	5,039



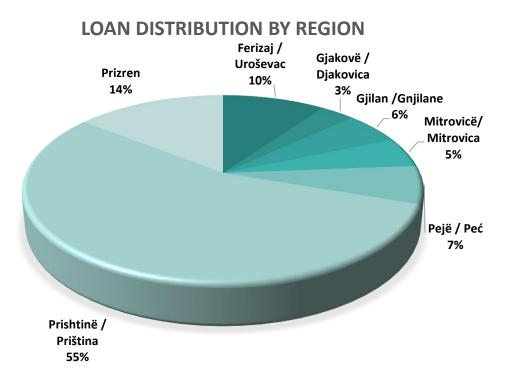
APPROVED LOANS

LOAN DISTRIBUTION BY REGION



FONDI KOSOVAR PËR GARANCI KREDITORE KOSOVSKI FOND ZA KREDITNO JEMSTVO KOSOVO CREDIT GUARANTEE FUND

Loans by Regions	No of Loans	Approved Amount	Guarantee Amount
Ferizaj / Uroševac	481	19,078,659	9,293,490
Gjakovë / Djakovica	187	6,410,000	3,071,000
Gjilan /Gnjilane	297	10,679,500	5,112,790
Mitrovicë/ Mitrovica	293	9,932,900	4,635,400
Pejë / Peć	319	12,668,200	6,187,285
Prishtinë / Priština	2,813	107,489,151	51,861,876
Prizren	649	27,850,600	13,660,501
Total	5,039	194,109,010	93,822,341

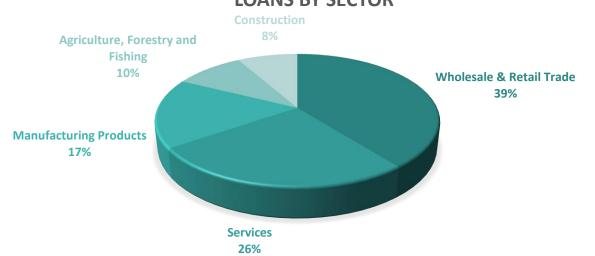


LOANS BY SECTOR



Main Sectors	No of Loans	Approved Amount	Guarantee Amount	No Of Employees	Proj. Employees.*
Wholesale & Retail Trade	1,898	76,448,850	37,154,705	8,236	10,823
Services	1,487	50,448,901	24,350,311	9,787	12,156
Manufacturing Products	824	33,014,959	15,710,260	4,447	5,666
Agriculture, Forestry and Fishing	469	18,249,800	8,849,066	1,325	2,015
Construction	361	15,946,500	7,758,000	2,749	3,460
Total	5,039	194,109,010	93,822,341	26,544	34,120

* This is an estimation reported by the beneficiaries



LOANS BY SECTOR

LOAN PURPOSE



Purpose of the Loans	Number of Loans	Approved Amount	Guarantee Amount
Construction,Renovation or Land	909	39,356,600	18,733,990
Equipment	1,201	48,093,160	23,283,376
Working Capital	1,893	69,295,091	33,881,296
Other	1,036	37,364,159	17,923,680
Total	5,039	194,109,010	93,822,341

